IDENTIFICATION

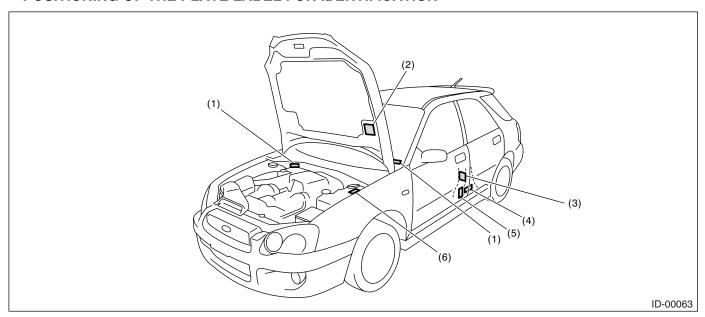
1. Identification

A: IDENTIFICATION

1. IDENTIFICATION NUMBER AND LABEL LOCATIONS

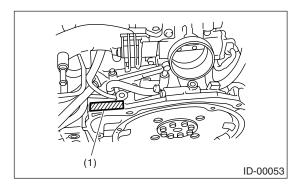
The VIN (Vehicle Identification Numbers) is used to classify the vehicle.

POSITIONING OF THE PLATE LABEL FOR IDENTIFICATION



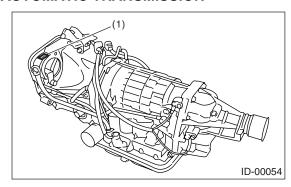
- (1) Vehicle identification number (VIN)
- (2) Emission control label
- (3) Tire inflation pressure label
- (4) Certification plate
- (5) Bar code label (USA model)
- (6) Model number plate

• ENGINE



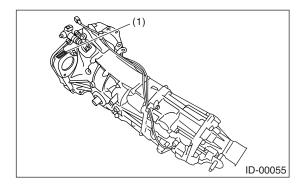
(1) Engine serial number

AUTOMATIC TRANSMISSION



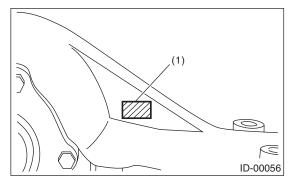
(1) Transmission serial number

MANUAL TRANSMISSION



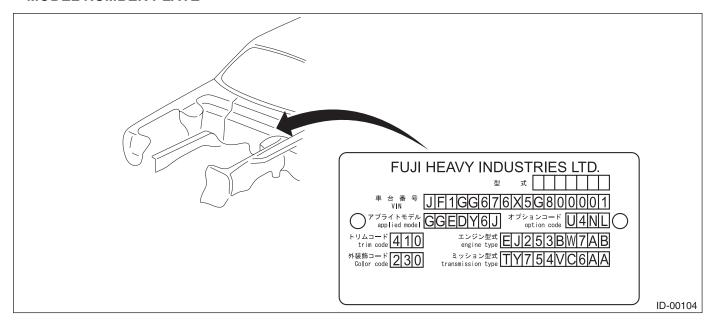
(1) Transmission serial number

REAR DIFFERENTIAL



(1) Type (white paint)

• MODEL NUMBER PLATE



2. MEANING OF V.I.N.

The meaning of the VIN is as follows:

•]JF1GG676X5G800001[

The starting and ending brackets (][) are stop marks.

Digits	Code	Meaning	Details	
1 to 3	JF1	Manufacturer body area	JF1: Passenger car, FHI made	
4	G	Car line	IMPREZA	
5	G	Body type	D: 4 Door Sedan	
			G: Wagon	
6	6	Displacement	2: 2.0 L AWD Turbo	
			6: 2.5 L AWD	
			7: 2.5 L AWD Turbo	
7	7	Grade	6: RS sport package	
			7: RS	
			8: OUTBACK	
			9: WRX	
			0: WRX-STi	
8	6	Restraint	5: Manual belts, dual airbag	
			6: Manual belts, dual airbag, side airbag	
9	X	Check digit	0 to 9 & X	
10	5	Model year	5: 2005MY	
			6: 2006MY	
			7: 2007MY	
11	G	Transmission type	G: Full-time AWD 5-speed MT single range	
			H: Full-time AWD 4-speed AT	
			L: Full-time AWD 6-speed MT single range	
12 to 17	800001	Serial number	500001 or more: 4-Door Sedan	
			800001 or more: Wagon	

3. MODEL NUMBER PLATE

The model number plate indicates: the applied model, the option code, the trim code, the engine type, the transmission type, and the exterior color code. This information is helpful when placing orders for parts. **GGEDY6J**

Digits	Code	Meaning	Details	
1	G	Series	IMPREZA	
2	G	Body style	D: 4 Door Sedan G: Wagon	
3	E	Engine displacement Drive system Suspension system	A: 2.0 L AWD Turbo E: 2.5 L AWD F: 2.5 L AWD Turbo	
4	D	Model year	D: 2005MY	
5	Υ	Destination	Y: Left-hand drive model for North America and Canada	
6	6	Grade	6: RS 7: OUTBACK 8: WRX 9: RS sport package E: WRX-STi	
7	J	Transmission, fuel feed system	R: SOHC MPI 4-speed AT P: DOHC B MPI 4-speed AT J: SOHC MPI 5-speed MT AWD D: DOHC B MPI 5-speed MT AWD H: DOHC B MPI 6-speed MT AWD	

The engine and transmission type are as follows:

• Engine

EJ253BW7AB

Digits	Code	Meaning	Details
1 and 2	EJ	Engine type	EJ: 4 cylinders
3 and 4	25	Displacement	20: 2.0 L
			25: 2.5 L
5	3	Fuel feed system	3: MPI-NA (SOHC)
			5: MPI Turbo
			7: MPI High power turbo
6	В	Exhaust regulations	B: North America (FED, CAL)
7	W	Transmission	W: MT
			X: AT
8	7	Minor change	7: "7" is impressed on this vehicle.
9 to 10	AB	Detailed specifications	Used when ordering parts. See the parts catalog for details.

• Transmission

TY754VC6AA

Digits	Code	Meaning	Details		
1	Т	Transmission	T: Transmission		
2	Y	Transmission type	V: Ful	Y: Full-time AWD MT center differential V: Full-time AWD AT center differential Z: Full-time AWD AT MPT	
3 and 4	75	Classification	75: 5N 85: 6N 1A: AT 1B: AT	ИΤ	
5	4	Series	MT AT	4: 5MT 6: 6MT 4: AT	
6	V	Transmission specifications	V: Full-time AWD 5-speed MT with viscous coupling center ferential single range W: Full-time AWD single range 6-speed MT L: Full-time AWD 4-speed AT with MPT (direct control syste Y: Full-time AWD 4-speed AT with VTD center differential		
7	С	Engine type	C: 925	Z: 920 DOHC Turbo C: 925 SOHC W: 925 DOHC Turbo	
8 to 10	6AA	Detailed specifications	Used when ordering parts. See the parts catalog for details.		

• Rear differential

EJ

Code	Reduction gear ratio	LSD
EJ	4.111	Viscous
EG	3.900	No
EF	3.545	Viscous
EH	4.111	No
HK, HW	3.900	Mechanical

• Option code

U4FL

Digits	Code	Meaning	Details
1 and 2	U4	Destination	U4: USA
			CO: Canada
3 and 4	FL	Main option of vehicle	_